

Africa Weekly: OPEC accord to be extended after YE2017?

Politics

South Africa's High Court announced that President Jacob Zuma is legally required to show he acted rationally when he dismissed Finance Minister Pravin Gordhan and reshuffled other members of his administration. This announcement followed the lawsuit filed by the main opposition party, the Democratic Alliance, forcing Zuma to explain the reasons for his decisions. Meanwhile, Deputy President Cyril Ramaphosa has intensified his campaign to become the ANC's next leader and become the country's next president, as he started travelling throughout the country to speak out against corruption. Ramaphosa has already received the support from labor unions, church leaders and some of the ANC's most respected leaders. Nigeria's Senate approved a 21% increase in public expenditures in the 2017 budget in order to try to boost economic activity. About 30% of the budget will be spent on roads, rails, ports and power to help improve business activity. The budget assumes daily oil production of 2.2mn barrels/day sold at US\$42.5/barrel and an exchange rate of 305 naira/dollar. Angola's lawmakers plan to vote a proposal to amend the tax law that will allow taxpayers earning more than 60% of their income in foreign currency to pay taxes in that currency and not only in kwanzas, as stated by the current law.

Economy

The IMF said that growth momentum in **Sub-Saharan Africa** remains fragile after growth in the region decelerated to 1.4% in 2016, the lowest level in more than two decades. The Fund added that a modest recovery of about 2.6% is expected in 2017, but this falls short of past trends and is too low to put the region back on the path of rising living standards. Growth this year will be driven by better oil production in Nigeria, higher public spending ahead of the elections in Angola and the fading of drought effects in South Africa. The IMF warned that strong and sound domestic policy measures are needed to restart the region's growth engine. The World Bank agreed a new country partnership framework with **Mozambique** worth US\$1.7bn for 2017-20. None of the funds will be in the form of budgetary support, but in concessional loans to support projects in key growth-enhancing sectors such as agriculture and energy. **Ivory Coast** has lowered its 2017 growth forecast to 8.5% from 8.9% to take into account the sharp drop in cocoa prices this year, which have been impacting public revenues.

Commodities

OPEC discussed the possibility of increasing output cuts, in addition to the potential extension of its agreement into 2018. No conclusion was reached, however, with discussions likely to continue at its next official meeting to be held in Vienna on May 25. Saudi Arabia and Russia have suggested they could be willing to prolong the production cuts into 2018, intensifying efforts to rebalance the global oil market. **Libya** has reportedly raised its oil production to 780k barrels/day (from 700k at the end of April), its highest level since end-2014, and undermining the aforementioned efforts currently being carried out by OPEC and its partners. This largely resulted from the resumption of production at Sharara, the country's largest oil field, and its crude flowing to the Zawiya refinery after a three-week closure and the restart of El Feel last month, which was closed since April 2015.

Eurobonds

Ivory Coast has reportedly raised its target for a planned Eurobond to US\$1.25bn from US\$1bn, also adding a new tranche of EUR500mn. The planned issue of a tranche in euros would be to reduce currency risk, as the CFA franc is pegged to the euro. The dollar-denominated bond will have a 15-year maturity while the euro one will be for six years. Both of them are expected to be priced in early-June.

Capital Markets 15 May 2017

Tiago Bossa Dionísio (+351) 211 214 431 tiago.dionisio@eaglestone.eu

Stock Markets				52 Week Range			
Index (Country)	15/05/2017	1 Week	1 Month	1 Year	Year to Date	Low	High
Africa							
FTSE/JSE All Share (South Africa)	54,194.63	0.93%	1.28%	5.02%	6.99%	48,935.90	54,704.22
EGX 30 (Egypt)	12,870.91	1.41%	-0.74%	74.57%	4.26%	6,831.59	13,544.42
Gaborone Domestic Index (Botswana)	9,377.01	0.14%	1.18%	-8.31%	-0.25%	9,005.95	10,213.02
Nairobi SE All Share (Kenya)	137.80	0.72%	2.01%	-6.07%	3.34%	119.62	147.50
All Share Index (Nigeria)	28,192.46	7.46%	10.52%	6.62%	4.90%	24,547.37	31,073.32
Ghana Stock Exchange (Ghana)	1,899.68	0.79%	0.94%	6.19%	12.47%	1,507.84	1,907.86
Namibia Overall Index (Namibia)	1,064.97	1.67%	-0.34%	14.40%	-0.34%	924.79	1,143.91
Tanzania All Share Index (Tanzania)	2,311.10	-1.66%	-1.07%	-8.03%	5.13%	1,978.68	2,829.99
Americas							
Dow Jones Industrial Avg. (USA)	20,896.61	-0.53%	2.17%	19.17%	5.74%	17,063.08	21,169.11
S&P 500 (USA)	2,390.90	-0.35%	2.66%	16.82%	6.79%	1,991.68	2,403.87
Nasdaq (USA)	6,121.23	0.34%	5.44%	29.75%	13.71%	4,574.25	6,133.00
Ibovespa (Brazil)	68,221.94	3.82%	8.59%	31.69%	13.27%	48,066.67	69,487.58
Europe							
Euro Stoxx 50 (Europe)	3,639.50	-0.07%	5.55%	23.10%	10.61%	2,678.27	3,666.80
FTSE 100 (UK)	7,458.11	2.15%	1.78%	21.50%	4.41%	5,788.74	7,460.20
DAX (Germany)	12,803.16	0.86%	5.73%	28.64%	11.52%	9,214.10	12,832.29
PSI 20 (Portugal)	5,226.50	-0.11%	5.32%	6.87%	11.70%	4,175.28	5,291.59
IBEX 35 (Spain)	10,936.60	-1.44%	5.91%	25.40%	16.94%	7,579.80	11,184.40
CAC (France)	5,408.45	0.47%	6.65%	25.20%	11.23%	3,955.98	5,442.10
SMI (Switzerland)	9,129.76	1.00%	5.80%	15.19%	11.07%	7,475.54	9,134.36
Asia							
Nikkei 225 (Japan)	19,869.85	-0.13%	8.37%	21.07%	3.95%	14,864.01	19,989.94
Topix (Japan)	1,580.00	-0.37%	8.29%	19.68%	4.04%	1,192.80	1,588.84
Hang Seng (Hong Kong)	7,290.48	3.32%	2.41%	26.61%	13.86%	5,715.15	7,322.13
Shangai All Share (China)	3,236.20	0.38%	-4.80%	9.38%	-0.41%	2,910.60	3,456.92
CSI 300 (China)	3,399.19	1.20%	-2.50%	10.55%	2.69%	3,027.44	3,583.72

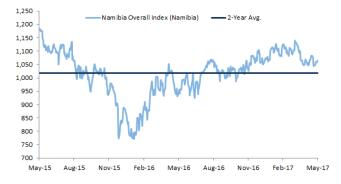
Sources: Bloomberg and Eaglestone Securities.



JOHANNESBURG STOCK EXCHANGE ALL SHARE INDEX

Sources: Bloomberg and Eaglestone Securities.

NAMIBIA OVERALL INDEX



Sources: Bloomberg and Eaglestone Securities.



NIGERIA STOCK EXCHANGE INDEX



Sources: Bloomberg and Eaglestone Securities.

TANZANIA ALL SHARE INDEX

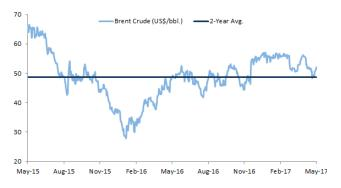


Sources: Bloomberg and Eaglestone Securities.

Commodities			52 Week Range				
	15/05/2017	1 Week	1 Month	1 Year	Year to Date	Low	High
Energy							
WTI Crude (US\$/bbl.)	49.02	5.58%	-7.82%	6.08%	-8.75%	39.19	55.24
Brent Crude (US\$/bbl.)	52.09	5.57%	-6.80%	8.91%	-8.32%	41.51	58.37
Natural Gas (US\$/MMBtu)	3.41	7.35%	5.52%	62.45%	-8.57%	1.91	3.99
Gasoline (US\$/gal.)	160.84	5.97%	-7.29%	1.27%	-3.41%	126.68	177.10
Coking Coal (US\$/ton)	183.50	-9.45%	-38.80%	101.76%	-20.49%	82.56	308.80
Precious Metals							
Gold (US\$/oz.)	1,230.30	0.26%	-4.32%	-3.33%	6.82%	1,123.90	1,377.50
Silver (US\$/oz.)	16.54	2.11%	-10.64%	-3.36%	3.45%	15.70	21.09
Platinum (US\$/oz.)	927.98	1.03%	-5.70%	-11.65%	2.76%	889.73	1,194.64
Other Metals							
Copper (US\$/lb.)	253.30	1.91%	-1.46%	22.07%	1.10%	201.30	282.30
Aluminum (US\$/MT)	1,891.00	-0.63%	-0.37%	22.39%	11.70%	1,532.00	1,981.00
Zinc (US\$/MT)	2,554.00	-1.08%	-1.84%	36.58%	-0.85%	1,809.00	2,985.00
Гin (US\$/MT)	19,845.00	1.38%	2.27%	19.01%	-6.06%	15,425.00	22,000.00
Iron Ore (US\$/ton)	61.38	-0.57%	-9.79%	11.50%	-22.18%	48.18	94.86
Agriculture							
Cocoa (US\$/MT)	2,045.00	9.59%	5.36%	-32.24%	-3.81%	1,805.00	3,237.00
Coffee (US\$/lb.)	132.60	-0.38%	-4.12%	3.43%	-3.25%	120.80	176.00
Sugar (US\$/lb.)	15.59	1.37%	-6.08%	-6.87%	-20.09%	15.12	23.90
Cotton (US\$/lb.)	84.93	10.61%	12.31%	40.10%	20.21%	60.60	85.09
Corn (US\$)	370.25	3.78%	-0.20%	-3.08%	5.18%	301.00	439.25
Wheat (US\$)	428.50	2.51%	-0.29%	-7.85%	5.02%	359.50	524.00
Soy (US\$)	964.75	0.89%	0.97%	-8.55%	-3.19%	929.75	1,208.50

Sources: Bloomberg and Eaglestone Securities.

BRENT CRUDE (US\$/BARREL)



Sources: Bloomberg and Eaglestone Securities.

GASOLINE (US\$/GAL)



Sources: Bloomberg and Eaglestone Securities.

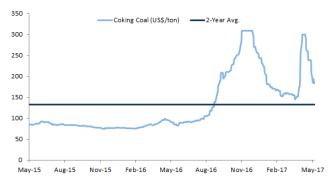


NATURAL GAS (US\$/MMBTU)



Sources: Bloomberg and Eaglestone Securities.

COKING COAL (US\$/TON)



Sources: Bloomberg and Eaglestone Securities.

Currencies		Change				52 Week Range	
	15/05/2017	1 Week	1 Month	1 Year	Year to Date	Low	High
Kwanza (Angola)							
Dollar (USA)	167.16	-0.74%	0.27%	1.23%	0.67%	163.78	169.65
Euro	181.52	-0.15%	-1.74%	5.54%	-3.95%	171.73	193.36
Sterling (UK)	214.44	0.12%	-1.81%	13.64%	-4.58%	198.78	253.90
Rand (South Africa)	12.51	-2.67%	0.74%	-13.57%	-3.22%	10.59	13.58
Real (Brazil)	53.13	-2.33%	1.79%	-9.04%	-4.09%	46.13	54.88
Metical (Mozambique)							
Dollar (USA)	61.61	3.88%	7.13%	-11.98%	15.86%	49.25	79.38
Euro	67.40	4.56%	4.22%	-8.92%	11.39%	54.98	89.22
Sterling (UK)	79.64	4.83%	4.13%	-1.93%	10.68%	71.74	104.52
Rand (South Africa)	4.65	1.11%	6.85%	-25.41%	12.24%	0.48	5.82
Rand (South Africa)							
Dollar (USA)	13.26	2.73%	0.28%	18.05%	3.62%	12.31	15.98
Euro	14.51	2.57%	-2.43%	22.26%	-0.38%	13.38	17.94
Sterling (UK)	17.14	2.87%	-2.53%	31.54%	-1.13%	15.45	23.34
Real (Brazil)	4.25	0.34%	1.03%	5.44%	-0.90%	3.92	4.69
Naira (Nigeria)							
Dollar (USA)	317.49	0.47%	-3.51%	-37.27%	-0.68%	197.00	350.25
Euro	344.88	1.23%	-5.50%	-34.66%	-3.84%	220.58	390.34
Euro							
Dollar (USA)	1.09	0.15%	2.79%	-3.37%	4.02%	1.03	1.14
Sterling (UK)	0.85	-0.26%	0.06%	-7.13%	0.84%	0.76	0.94
Franc (Switzerland)	1.09	-0.33%	-2.32%	1.11%	-2.05%	1.06	1.11
ren (Japan)	124.37	-0.52%	-6.80%	-0.76%	-1.13%	109.57	124.59

Sources: Bloomberg and Eaglestone Securities.

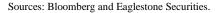
EUR/AOA EXCHANGE RATE



Sources: Bloomberg and Eaglestone Securities.

US\$/ZAR EXCHANGE RATE







US\$/MZN EXCHANGE RATE



Sources: Bloomberg and Eaglestone Securities.

ZAR/MZN EXCHANGE RATE

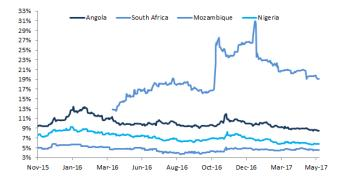


Sources: Bloomberg and Eaglestone Securities.

15/05/2015			52 Week Range			
15/05/2017	1 Week	1 Month	1 Year	Year to Date	Low	High
105.985	0.878%	2.648%	7.650%	8.974%	85.813	106.125
8.495%	-0.149%	-0.428%	-1.096%	-1.256%	8.475%	11.916%
78.500	2.038%	4.587%	8.738%	20.918%	63.918	78.688
8.903%	-0.238%	-0.496%	-0.528%	-1.762%	8.903%	11.248%
101.050	0.545%	3.575%	9.921%	9.136%	87.005	101.168
6.446%	-0.091%	-0.544%	-1.213%	-1.185%	6.427%	8.836%
100.460	0.900%	2.478%	16.045%	6.745%	81.096	100.875
6.873%	-0.143%	-0.377%	-1.715%	-0.907%	6.808%	10.115%
100.091	1.358%	0.425%	19.318%	1.239%	81.913	101.277
7.852%	-0.268%	-0.086%	-2.337%	-0.238%	7.652%	11.564%
100.749	0.153%	n.a.	5.222%	2.633%	94.100	107.735
6.277%	-0.020%	-0.173%	-0.572%	-0.315%	5.551%	7.099%
102.525	0.854%	2.204%	8.143%	7.714%	90.762	102.614
6.425%	-0.149%	-0.369%	-1.097%	-1.088%	6.413%	8.397%
74.397	2.617%	8.541%	-5.677%	23.143%	53.636	83.477
19.100%	-0.598%	-1.686%	3.676%	-5.445%	15.854%	30.906%
102.179	0.606%	2.658%	2.600%	4.584%	97.369	108.164
4.931%	-0.088%	-0.359%	-0.348%	-0.575%	4.183%	5.629%
103.233	0.441%	1.121%	9.162%	6.292%	89.933	103.594
5.742%	-0.087%	-0.216%	-1.264%	-0.985%	5.688%	8.233%
102.764	0.584%	1.211%	4.043%	3.010%	93.364	103.140
6.065%	-0.118%	-0.240%	-0.695%	-0.550%	6.051%	7.857%
104.438	1.333%	2.421%	9.830%	4.237%	91.875	105.862
5.494%	-0.221%	-0.388%	-1.210%	-0.639%	5.382%	7.600%
103.445	0.312%	0.462%	6.145%	2.720%	96.750	103.662
7.357%	-0.048%	-0.065%	-0.723%	-0.363%	7.330%	8.160%
108.925	-0.069%	1.680%	n.a.	1.799%	105.750	117.370
4.573%	0.008%	-0.246%	-0.114%	-0.284%	3.686%	5.058%
107.358	0.392%	3.259%	30.455%	8.364%	80.679	108.282
7.903%	-0.059%	-0.453%	-2.638%	-1.045%	7.806%	12.133%
	 8.495% 78.500 8.903% 101.050 6.446% 100.460 6.873% 100.091 7.852% 100.749 6.277% 102.525 6.425% 74.397 19.100% 102.179 4.931% 103.233 5.742% 102.764 6.065% 104.438 5.494% 103.445 7.357% 108.925 4.573% 107.358 	8.495% -0.149% 78.500 2.038% 8.903% -0.238% 101.050 0.545% 6.446% -0.091% 100.460 0.900% 6.873% -0.143% 100.091 1.358% 7.852% -0.268% 100.749 0.153% 6.277% -0.020% 102.525 0.854% 6.425% -0.149% 74.397 2.617% 19.100% -0.598% 102.179 0.606% 4.931% -0.088% 103.233 0.441% 5.742% -0.087% 102.764 0.584% 6.065% -0.118% 104.438 1.333% 5.494% -0.221% 103.445 0.312% 7.357% -0.048% 108.925 -0.069% 4.573% 0.008%	8.495% $-0.149%$ $-0.428%$ 78.500 $2.038%$ $4.587%$ $8.903%$ $-0.238%$ $-0.496%$ 101.050 $0.545%$ $3.575%$ $6.446%$ $-0.091%$ $-0.544%$ 100.460 $0.900%$ $2.478%$ $6.873%$ $-0.143%$ $-0.377%$ 100.091 $1.358%$ $0.425%$ $7.852%$ $-0.268%$ $-0.086%$ 100.749 $0.153%$ n.a. $6.277%$ $-0.020%$ $-0.173%$ 102.525 $0.854%$ $2.204%$ $6.425%$ $-0.149%$ $-0.369%$ 102.525 $0.854%$ $2.204%$ $6.425%$ $-0.149%$ $-0.369%$ 102.525 $0.854%$ $2.204%$ $6.425%$ $-0.149%$ $-0.369%$ 102.525 $0.854%$ $2.204%$ $6.425%$ $-0.149%$ $-0.369%$ 102.79 $0.606%$ $2.658%$ 103.233 $0.441%$ $1.121%$ $5.742%$ $-0.087%$ $-0.216%$ 102.764 $0.584%$ $1.211%$ $6.065%$ $-0.118%$ $-0.240%$ 104.438 $1.333%$ $2.421%$ 103.445 $0.312%$ $0.462%$ $7.357%$ $-0.069%$ $1.680%$ 108.925 $-0.069%$ $1.680%$ 107.358 $0.392%$ $3.259%$	8.495% $-0.149%$ $-0.428%$ $-1.096%$ 78.500 $2.038%$ $4.587%$ $8.738%$ $8.903%$ $-0.238%$ $-0.496%$ $-0.528%$ 101.050 $0.545%$ $3.575%$ $9.921%$ $6.446%$ $-0.091%$ $-0.544%$ $-1.213%$ 100.460 $0.900%$ $2.478%$ $16.045%$ $6.873%$ $-0.143%$ $-0.377%$ $-1.715%$ 100.091 $1.358%$ $0.425%$ $19.318%$ $7.852%$ $-0.268%$ $-0.086%$ $-2.337%$ 100.749 $0.153%$ $n.a.$ $5.222%$ $6.277%$ $-0.020%$ $-0.173%$ $-0.572%$ 102.525 $0.854%$ $2.204%$ $8.143%$ $6.425%$ $-0.149%$ $-0.369%$ $-1.097%$ 74.397 $2.617%$ $8.541%$ $-5.677%$ $19.100%$ $-0.598%$ $-1.686%$ $3.676%$ 102.179 $0.606%$ $2.658%$ $2.600%$ 102.179 $0.606%$ $2.658%$ $2.600%$ 103.233 $0.441%$ $1.121%$ $9.162%$ 103.233 $0.441%$ $1.211%$ $4.043%$ $6.065%$ $-0.118%$ $-0.240%$ $-0.695%$ 104.438 $1.333%$ $2.421%$ $9.830%$ $1.03.445$ $0.312%$ $0.462%$ $6.145%$ $7.357%$ $-0.069%$ $1.680%$ $n.a.$ 108.925 $-0.069%$ $1.680%$ $n.a.$ 107.358 $0.392%$ $3.259%$ $30.455%$	8.495% $-0.149%$ $-0.428%$ $-1.096%$ $-1.256%$ 78.500 $2.038%$ $4.587%$ $8.738%$ $20.918%$ $8.903%$ $-0.238%$ $-0.496%$ $-0.528%$ $-1.762%$ 101.050 $0.545%$ $3.575%$ $9.921%$ $9.136%$ $6.446%$ $-0.091%$ $-0.544%$ $-1.213%$ $-1.185%$ 100.460 $0.900%$ $2.478%$ $16.045%$ $6.745%$ $6.873%$ $-0.143%$ $-0.377%$ $-1.715%$ $-0.907%$ 100.091 $1.358%$ $0.425%$ $19.318%$ $1.239%$ $7.852%$ $-0.268%$ $-0.086%$ $-2.337%$ $-0.238%$ 100.749 $0.153%$ $n.a.$ $5.222%$ $2.633%$ $6.277%$ $-0.020%$ $-0.173%$ $-0.572%$ $-0.315%$ 102.525 $0.854%$ $2.204%$ $8.143%$ $7.714%$ $6.425%$ $-0.149%$ $-0.369%$ $-1.097%$ $-1.088%$ 102.525 $0.854%$ $2.204%$ $8.143%$ $7.714%$ $6.425%$ $-0.149%$ $-0.369%$ $-1.097%$ $-1.088%$ 102.179 $0.606%$ $2.658%$ $2.600%$ $4.584%$ 102.179 $0.606%$ $2.658%$ $2.600%$ $4.584%$ 102.179 $0.606%$ $2.658%$ $2.600%$ $4.584%$ 102.179 $0.606%$ $2.658%$ $2.600%$ $4.584%$ 102.179 $0.606%$ $-0.216%$ $-0.348%$ $-0.575%$ 103.233 $0.441%$ $1.121%$ $9.830%$ $4.237%$ 102.76	8.495% $-0.149%$ $-0.428%$ $-1.096%$ $-1.256%$ $8.475%$ 78.500 $2.038%$ $4.587%$ $8.738%$ $20.918%$ 63.918 $8.903%$ $-0.238%$ $-0.496%$ $-0.528%$ $-1.762%$ $8.903%$ 101.050 $0.545%$ $3.575%$ $9.921%$ $9.136%$ 87.005 $6.446%$ $-0.091%$ $-0.544%$ $-1.213%$ $-1.185%$ $6.427%$ 100.460 $0.900%$ $2.478%$ $16.045%$ $6.745%$ 81.096 $6.873%$ $-0.143%$ $-0.377%$ $-1.715%$ $-0.907%$ $6.808%$ 100.091 $1.358%$ $0.425%$ $19.318%$ $1.239%$ 81.913 $7.852%$ $-0.268%$ $-0.086%$ $-2.337%$ $-0.238%$ $7.652%$ 100.749 $0.153%$ $n.a.$ $5.222%$ $2.633%$ 94.100 $6.277%$ $-0.020%$ $-0.173%$ $-0.572%$ $-0.315%$ $5.551%$ 102.525 $0.854%$ $2.204%$ $8.143%$ $7.714%$ 90.762 $6.425%$ $-0.149%$ $-0.369%$ $-1.097%$ $-1.088%$ $6.413%$ 74.397 $2.617%$ $8.541%$ $-5.677%$ $23.143%$ 53.636 $19.100%$ $-0.598%$ $-1.686%$ $3.676%$ $-5.445%$ $15.854%$ 102.79 $0.606%$ $2.658%$ $2.600%$ $4.584%$ 97.369 $4.931%$ $-0.087%$ $-0.216%$ $-0.240%$ $-0.550%$ $6.051%$ 102.764 $0.584%$ $1.211%$ $9.830%$ $4.237%$ 91.875

Sources: Bloomberg and Eaglestone Securities.

EUROBOND YIELDS (ANG, SA, MOZ & NIG)



Sources: Bloomberg and Eaglestone Securities.

EUROBOND YIELDS (NAM, ZAM, KEN & GAB)



Sources: Bloomberg and Eaglestone Securities.



Γ	FOREIGN CURRENCY LONG TERM			FOREIGN CURRENCY SHORT TERM			
15/05/2017	MOODYS	S&P	FITCH	MOODYS	S&P	FITCH	
Angola	B1	В	В	NR	В	В	
Botswana	A2	A-	NR	NR	A-2	NR	
Burkina Faso	NR	B-	NR	NR	В	NR	
Cameroon	B2	В	В	NR	В	NR	
Cape Verde	NR	В	В	NR	В	В	
Egypt	B3	B-	В	NR	В	В	
Ethiopia	B1	В	В	NR	В	В	
Gabon	B1	NR	B+	NR	NR	В	
Ghana	B3	B-	В	NR	В	В	
Ivory Coast	Ba3	NR	B+	NP	NR	В	
Kenya	B1	B+	B+	NR	В	В	
Lesotho	NR	NR	B+	NR	NR	В	
Mali	NR	NR	WD	NR	NR	NR	
Mauritius	Baa1	NR	NR	NR	NR	NR	
Могоссо	Ba1	BBB-	BBB-	NR	A-3	F3	
Mozambique	Caa3	SD	RD	NR	SD	С	
Namibia	Baa3	NR	BBB-	NR	NR	F3	
Nigeria	B1	В	B+	NR	В	В	
Republic of Congo	B3	B-	CCC	NR	В	С	
Republic of Zambia	B3	В	В	NR	В	В	
Rwanda	B2	В	B+	NR	В	В	
Senegal	Ba3	B+	NR	NR	В	NR	
Seychelles	NR	NR	BB-	NR	NR	В	
South Africa	Baa2	BB+	BB+	P-2	В	В	
Tunisia	Ba3	NR	B+	NR	NR	В	
Uganda	B2	В	B+	NR	В	В	

AFRICA SOVEREIGN RATINGS

Sources: Bloomberg, Eaglestone Advisory (Rating: Up , Down , No Change, Initial)

AAA' and 'AA' (high credit quality) and 'A' and 'BBB' (medium credit quality) are considered investment grade. Credit ratings below these designations ('BB', 'B', 'CCC', etc.) are considered low credit quality, and are commonly referred to as "junk bonds".



Disclaimer

This document has been prepared by Eaglestone Advisory Limited which is authorised and regulated by the Financial Conduct Authority of the United Kingdom and its affiliates ("Eaglestone"), and is provided for information purposes only.

The information and opinions in this document are published for the assistance of the recipients, are for information purposes only, and have been compiled by Eaglestone in good faith using sources of public information considered reliable. Although all reasonable care has been taken to ensure that the information contained herein is not untrue or misleading we make no representation regarding its accuracy or completeness, it should not be relied upon as authoritative or definitive, and should not be taken into account in the exercise of judgments by any recipient. Accordingly, with the exception of information about Eaglestone, Eaglestone makes no representation as to the accuracy or completeness of such information.

This document does not have regard to specific investment objectives, financial situation and the particular needs of any specific recipient. Recipients should seek financial advice regarding the appropriateness of investment strategies discussed or recommended in this document and should understand that the statements regarding future prospects may not be realised. Unless otherwise stated, all views (including estimates, forecasts, assumptions or perspectives) herein contained are solely expression Eaglestone's research department.

This document must not be considered as an offer to sell or a solicitation to buy any investment instrument and distribution of this document does not oblige Eaglestone to enter into any transaction. Nothing in this document constitutes investment, legal, tax or accounting advice. The opinions expressed herein reflect Eaglestone's point of view as of the date of its publication and may be subject to change without prior notice

This document is intended for is made to and directed at (i) existing clients of Eaglestone and/or (ii) persons who would be classified as a professional client or eligible counterparty under the FCA Handbook of Rules and Guidance if taken on as clients by Eaglestone and/or (iii) persons who would come within Article 19 (investment professionals) or Article 49 (high net worth companies, trusts and associations) of the Financial Services and Markets Act 2000 (Financial Promotions) Order 2001 and/or (iv) persons to whom this communication could otherwise be lawfully made in the United Kingdom or by respective home jurisdictions regulators for non UK countries. None of the investments or investment services mentioned or described herein are available to "private customers" as defined by the rules of the Financial Conduct Authority ("FCA"). It should not be disclosed to retail clients (or equivalent) and should not be distributed to others or replicated without the consent of Eaglestone. Eaglestone name and the eagle logo are registered trademarks.

Additional information is available upon request.





AMSTERDAM - Herengracht 450-454 1017 CA - T: +31 20 240 31 60

CAPE TOWN - 22 Kildare Road Newlands 7700 - T: +27 21 674 0304

JOHANNESBURG - Unit 4, Upper Ground, Katherine & West 114 West Street, Sandton - T: +27 11 326 6644

LISBON - Av. da Liberdade, 105, 3rd Floor - T: +351 21 121 44 00

LONDON - 48 Dover Street - T: +44 20 7038 6200

LUANDA - Rua Marechal Brós Tito nº 35/37 - 13th Floor A - Kinaxixi, Ingombotas - T: +244 222 441 362

MAPUTO – Avenida Vladimir Lenine – Edifício Millennium Park, Torre A, nº 174, 4º andar S - T: +258 21 342 811

Disclosures

Eaglestone was founded in December 2011 with the aim to be a committed partner for the development of businesses located primarily in Sub-Saharan Africa and to support the development of renewable energy projects on a global basis.

The company has three business activities - financial advisory services, asset management and brokerage - and currently has offices in Amsterdam, Cape Town, Johannesburg, Lisbon, London, Luanda and Maputo

Eaglestone is committed to operating and behaving according to the highest standards of corporate governance. Its subsidiary in the United Kingdom is authorized and regulated by the Financial Conduct Authority.

Eaglestone operates with a clear vision and mission to act on behalf of and in the best interests of all its stakeholders, whether they are investors, employees or users of its services.

EAGLESTONE SECURITIES

Business Intelligence Caroline Fernandes Ferreira (+351) 211 214 430 caroline.ferreira@eaglestone.eu

Research Tiago Bossa Dionísio

(+351) 211 214 431 tiago.dionisio@eaglestone.eu

